# **Solar Laminate PVL-Series** Model: PVL-136



- High Temperature and Low Light Performance
- 5-Year Limited Product Warranty
- Limited Power Output Warranty: 92% at 10 years, 84% at 20 years, 80% at 25 years (of minimum power)
- Quick-Connect Terminals and Adhesive Backing
- Bypass Diodes for Shadow Tolerance

# **Performance Characteristics**

Rated Power (P<sub>max</sub>): 136 Wp Production P<sub>max</sub> Tolerance: ±5%

## **Construction Characteristics**

Dimensions:	Length: 5486 mm (216"), Width: 394 mm (15.5"), Depth: 4 mm (0.2"),
	16 mm (0.6") including potted terminal housing assembly
Weight:	7.7 kg (17.0 lbs)
Output Cables:	4 mm <sup>2</sup> (12 AWG) cable with weatherproof DC-rated quick-connect terminals
	560 mm (22") length
Bypass Diodes:	Connected across every solar cell
Encapsulation:	Durable ETFE high light-transmissive polymer
Adhesive:	Ethylene propylene copolymer adhesive sealant with microbial inhibitor
Cell Type:	22 triple junction amorphous silicon solar cells 356 mm x 239 mm
	(14" x 9.4") connected in series

### **Qualifications and Safety**



ULI 1703 Listed by Underwriters Laboratories for electrical and fire safety (Class A Max. Slope 2/12, Class B Max. Slope 3/12, Class C Unlimited Slope fire ratings) for use in systems up to 600 VDC.



IEC 61646 and IEC 61730 certified by TÜV Rheinland for use in systems up to 1000 VDC.

# Laminate Standard Configuration

Photovoltaic laminate with potted terminal housing assembly with output cables and quick-connect terminals on top.

# **Application Criteria\***

- Installation temperature between 10 °C 40 °C (50 °F 100 °F)
- Maximum roof temperature 85 °C (185 °F)
- Minimum slope: 3° (1/2:12) •
- Maximum slope 60° (21:12)
- Approved substrates include certain membrane and metal roofing products. See United Solar for details.

\*Detailed installation requirements are specified in United Solar installation manuals.









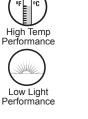








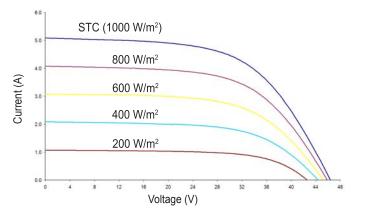




# Solar Laminate PVL-Series Model: PVL-136



#### IV Curves at various Levels of Irradiance at Air Mass 1.5 and 25 °C Cell Temperature



# Electrical Specifications

#### STC

(Standard Test Conditions) (1000 W/m<sup>2</sup>, AM 1.5, 25 °C Cell Temperature)

Maximum Power ( $P_{max}$ ): 136 W Voltage at Pmax ( $V_{mp}$ ): 33.0 V Current at Pmax ( $I_{mp}$ ): 4.13 A Short-circuit Current ( $I_{sc}$ ): 5.1 A Open-circuit Voltage ( $V_{oc}$ ): 46.2 V Maximum Series Fuse Rating: 8 A

#### **Temperature Coefficients**

(at AM 1.5, 1000 W/m<sup>2</sup> irradiance)

Temperature Coefficient (TC) of  $I_{sc}$ : 0.001/°K(0.10%/°C) Temperature Coefficient (TC) of  $V_{oc}$ : -0.0038/°K (-0.38%/°C) Temperature Coefficient (TC) of  $P_{max}$ : -0.0021/°K (-0.21%/°C) Temperature Coefficient (TC) of  $I_{mp}$ : 0.001/°K (0.10%/°C) Temperature Coefficient (TC) of  $V_{mp}$ : -0.0031/°K (-0.31%/°C)  $y = yreference \cdot [1 + TC \cdot (T- Treference)]$ 

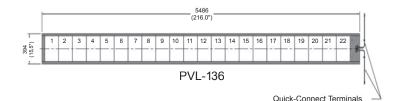
Notes:

- 1. During the first 8-10 weeks of operation, electrical output exceeds specified ratings. Power output may be higher by 15%, operating voltage may be higher by 11% and operating current may be higher by 4%.
- Electrical specifications are based on measurements performed at standard test conditions of 1000 W/m<sup>2</sup> irradiance, Air Mass 1.5, and cell temperature of 25 °C after stabilization.
- Actual performance may vary up to 10% from rated power due to low temperature operation, spectral and other related effects. Maximum system open-circuit voltage not to exceed 600 VDC per UL, 1000 VDC per TÜV Rheinland.
- 4. Specifications subject to change without notice.

Your UNI-SOLAR® Distributor:

#### NOCT

(Nominal Operating Cell Temperature) (800 W/m<sup>2</sup>, AM 1.5, 1 m/sec. wind)



All measurements in mm Inches in parentheses Tolerances: Length: ± 5 mm (1/4"), Width: ± 3 mm (1/8")

#### Global Headquarters

United Solar Ovonic LLC 2956 Waterview Drive Rochester Hills, MI 48309 Tel: 248.293.0440 Fax: 248.844.1214 Toll Free (USA): 1.800.528.0617 info@uni-solar.com

#### **European Headquarters**

United Solar Ovonic Europe SAS Tour Albert 1er 65, avenue de Colmar 92507 Rueil-Malmaison Cedex Tel: +33.1.74.70.46.24 Fax: +33.1.41.39.00.22 franceinfo@uni-solar.com

#### German Office

United Solar Ovonic Europe GmbH Robert-Koch-Strasse 50 55129 Mainz Tel: +49.6131.240.40.400 Fax: +49.6131.240.40.499 europeinfo@uni-solar.com

#### Italian Office

United Solar Ovonic Europe GmbH Via Monte Baldo, 4 37069 Villafranca (VR) Tel: +39.045.8600982 Fax: +39.045.8617738 italyinfo@uni-solar.com

#### Spanish Office

United Solar Ovonic Europe GmbH Sucursal Spain C/ Llull, 321-329 08019 Barcelona Tel: +34 935530752 Fax: +34 935530753 spaininfo@uni-solar.com

#### www.uni-solar.com

A subsidiary of Energy Conversion Devices, Inc. (Nasdaq: ENER)

#### #AA4-3697-04